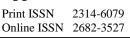


Available online at www.sinjas.journals.ekb.eg SCREENED BY SINAI Journal of Applied Sciences Print ISSN iThenticate<sup>®</sup>





#### **INFLUENCE** OF SOME **BIO-CHEMICAL** PHOSPHORUS FERTILIZATION REGIMES ON YIELD AND SEED OUALITY OF SOME LENTIL VARIETIES

### Asmaa Abdelsalam<sup>\*</sup> and A.M. El-Sanatawy

Dept. Agron., Fac. Agric., Zagazig Univ., Egypt.

### ARTICLE INFO

### ABSTRACT

Article history: Received: 06/03/2022 Revised: 22/03/2022 Accepted: 31/03/2022 Available online: 01/04/2022 Keywords: Lentil, chemical, biological, fertilization, varieties, viability.



and 2018/2019 seasons. The study was designed to investigate the effect of four phosphorus bio-chemical fertilization regimes (F1:100% chemical phosphorus"15.5 kg P<sub>2</sub>O<sub>5</sub>", F<sub>2</sub>:50% of F<sub>1</sub>+phosphorein, F<sub>3</sub>:25% of F<sub>1</sub>+ phosphorein and F<sub>4</sub>: sole phosphorein) on the yield and seed quality of three lentil varieties (Giza9, Sina1 and Giza29). Results indicated that, with exception for 1000 seed weight, lentil variety Giza-9 significantly surpassed Sinal and Giza29 in plant height, No. of branches/plant, No. of pods/plant, seed yield/fad., and biological yield/fad., as well as harvest index. On the other hand, Sina1 recorded the highest 1000 seed weight. Although Giza29 recoded the lowest values in yield and its components, it has the highest seed protein (%) and seedling root length. The maximum plant height (cm), No. of branches/plant, No. of pods/plant and No. of seeds/pod was obtained with suppling 100% chemical phosphorus. Supremacy each of seed index, lentil seed yield /fad, biological yield /fad and harvest index was the result from suppling either % 15.5 kg P<sub>2</sub> O<sub>5</sub>/fad. 100% P or 50 %P+ phosphorein, both fertilization regimes 25% P + phosphorein and sole biofertilizer phosphorein ranked third and fourth. The same trend was noted in protein yield/fad, root length, shoot length as well as seedling vigor index.

This investigation was carried out in the Experimental Farm, Fac. of Agric.,

Zagazig Univ. Ghazala farm, Sharkia Governorate Egypt, during 2017/2018

### **INTRODUCTION**

Lentil (Lens culinaries, subsp. Culinaris Medikus) occupies the top position in food legume crops grown in Egypt. It is grown since 8000 years ago (Cokkizgin and Shtaya, 2013; Mitiku, 2016). It is rich in nutritional value, seeds contain 28.6-31% protein, 60-65% carbohydrate, 3.1% ash, 0.45% phosphorus, 1.16% potassium, 10.0% magnesium and 0.07% calcium and vitamins (A, B and B6). Moreover, it has ability to fix atmospheric nitrogen with Rhizobia so it reduces the dependence on mineral nitrogen fertilization and plants can be grow in rotation with cereal crops in order to reduce demand for nitrogenous

fertilizers. Besides, lentil straw contains almost 4.4, 10.2, 50, 1.8, 12.2 and 21.4% protein, moisture, carbohydrate, fat, ash and fiber, respectively, which increase using it as forage for animal (Roy et al., 2010; Abbeddou et al., 2011).

In Egypt, lentil area is about 2000 fad with productivity of 1.45 ton/fad., and average production of 34,434 to 892 ton/ year, respectively (FAOSTAT, 2020).

Crops need adding recommended fertilization for yield, seed quality and soil. The continuous use of chemical fertilizers causes negatively effect on human, animal, plant and environment. It s important overcome this problem bv exploring

<sup>\*</sup> Corresponding author: E-mail address: asmaaabdelsalam2018@yahoo.com https://doi.org/10.21608/SINJAS.2022.125808.1094

<sup>© 2022</sup> SINAI Journal of Applied Sciences. Published by Fac. Environ. Agric. Sci., Arish Univ. All rights reserved.

alternative source, which is low, effective and safe to the environment. Biofertilizers, are alternate source of chemical fertilizer (Baset and Shamsuddin, 2010). Biofertilizers are important, ecofriendly, non-hazardous and non-toxic (Sharma et al., 2007). A lot number of bacterial species, mostly associated with the plant roots, may exert a beneficial substance to plant growth. Biofertilizers includes the nitrogen fixing, phosphate solubilizing micro-organisms. Phosphate solubilizing bacteria partly solubilizes inorganic and insoluble phosphate and improves applied phosphorus use efficiency, stimulating plant growth by providing hormone, vitamin and other growth promoting substances (Gyaneshwar et al., 2002).

Phosphorus is the second major plant nutrient which is essential for living cell normal plants. Phosphorus fertilization is more important for legumes than nitrogen, it controls all bio-living processes including energy transport system (Donahue et al., 1990) energy storage and transfer. photosynthesis, nutrient movement within the plant and transfer of genetic characteristics from one generation to the next. Phosphorus is a constituent of ATP, phospholipid, ADP and several coenzymes. It plays an important role in the establishment of legume seedling, roots and shoots (Fathy, 2014).

Most soils contain larger amount of fixed form of P than available P, a large part of which has accumulated as a fertilizer of regular applications of P fertilizers. But a large percentage of soluble chemical phosphate added to soil is fixed as insoluble forms soon after application and becomes unavailable to the plants. In acid soils, free oxides and hydroxides of Al and Fe fix P, while in alkaline soils it is fixed by Ca (Vassileva *et al.*, 2001; Khiari and Parent, 2005). So, P availability to the crops is very low. Microorganisms such as phosphate solubilizing bacteria (*Psudomonas*) sp., *Bacillus* sp., *Micrcoccus* sp. *etc.*) are known to convert insoluble inorganic phosphorus into soluble form that could be utilized by the plants (**Fankem** *et al.*, 2006; **Vikram**, 2007). Some of phosphatesolubilizing bacteria (PSB) are used as phosphate biofertilizers for crop production. They are finding in soil but usually in numbers not high enough to rhizosphere of plants. so, inoculation of soils or seeds by PSB at a much higher concentration is needed.

There are different lens genotypes appeared some genetic variation for plant height, number of branches, number of pods per plant, number of seeds per plant and yield (**Karadavut and Palta, 2010**). performance of different lentil varieties needs to be evaluated for productive efficiency.

This study aims to study the effect of biochemical phosphorus fertilization regimes on yield, yield attributes, seed quality as well as germination and seedling growth patterns of three lentil varieties.

### **MATERIALS AND METHODS**

Two field experiments were conducted during 2017/2018 and 2018/2019 seasons at the Experimental Farm. Fac. Agric., Zagazig Univ., (Ghazala Village), Sharkia Governorate, Egypt. The experiments aimed to study the effect of biochemical phosphorus fertilization regimes on yield, yield attributes, seed quality as well as germination and seedling growth pattern of three lentil varieties. The experiment was designated as split-plot, the main plots were distributed in a randomized complete block design with three replicates. Before sowing, experimental soil samples were randomly collected from the topsoil layer (0-30 cm) estimating some mechanical and for chemical properties of soil according to Jackson (1973). Mechanical and chemical analyses of soil are listed in Table 1. Lentil

Soil property	Value	
Mechanical analysis:		
Sand (%)	20.65	
Silt (%)	20.95	
Clay (%)	58.40	
Soil texture	Clay	
Chemical analysis:		
pH	7.37	
Total N (%)	0.09	
Available P (ppm)	8.199	

 Table 1. Soil mechanical and chemical analyses of the experimental site at 30 cm soil depth (average of both seasons)

\*Central Laboratory of Faculty of Agriculture, Zagazig University, Zagazig, Egypt.

varieties Giza 9, Sina1 and Giza29 were kindly obtained from legume seeds Research Department, Agricultural Research Centre in Giza Egypt. Lentil varieties were cultivated in main plots. The the phosphorus biochemical fertilization treatments occupied the sub-plots, and were as follows:

F<sub>1</sub>: 100% P (15.5 kg P<sub>2</sub>O<sub>5</sub>), F<sub>2</sub>: 50% of F<sub>1</sub> dose (50 kg) + phosphorein (bio-fertilizer),  $F_3$ : 25% of  $F_1$  dose (25 kg) + phosphorein (bio-fertilizer) and F<sub>4</sub>: bio-fertilizer only (phosphorein) (1 package = 300 g). The area of each sub- plot (6 m<sup>2</sup>) contains 10 rows, 20 cm apart and 3 meter long. The space between each plot was 1 m. Seeding rate at 50 kg fad., was inoculated with strain of Rhizobium leguminosarum, Vulgaris. Sowing dates were on 10<sup>th</sup> and 15<sup>th</sup> of November in the first and second seasons, respectively. Calcium superphosphate  $(15.5\% P_2O_5)$  as chemical fertilizer was supplied at sowing, whereas the amount was determined based to each phosphorus rate in treatments  $F_1$ ,  $F_2$ and F<sub>3</sub>. Phosphate dissolving bacteria (PDB) is an Egyptian bio- fertilizer commercially named phosphorein which was used in treatments ( $F_2$ ,  $F_3$  and  $F_4$ ). Seeds were

inoculated prior sowing with phosphorein. Flood irrigation was practiced, plants were irrigated only twice during each season. The preceding crops were corn and hibiscus in first and second seasons, respectively.

### **Recorded Data**

### Yield and yield attributes

At harvest (140-150 DAS), ten around plants were randomly taken from each plot to determine plant height, number of branches/plant, number of pods/plant and number of seeds/pod. Plants of one m<sup>2</sup> from the inner rows were harvested and used to determine 1000 seed weight, seed yield/fad., and biological yield/fad. Harvest index was calculated as follows = (economic yield/ biological yield) × 100.

### Seed quality

After harvesting, seeds were stored for 6 months in jute packs in seed laboratory, Faculty of Agriculture, Zagazig University in each season to conduct standard germination test. Each treatment was divided into four replicates, each with 25 seeds, seed lot replicate was germinated in rolled paper at temperature 20°C.

Germination and seedling characters were measured at laboratory during the seventh day. Final germination percentage was calculated using the following formula: Germination (%) = (Number of final germinated seeds)/(Total number of tested seeds)  $\times$  100, Shoot and radical lengths were randomly recorded from twenty seedlings were also measured. Seedling fresh weight and seedling dry weight. Seedling vigor index was calculated according to Abdul-Baki and Anderson (1970) as follows: Seedling vigor index=  $(shoot length + radical length) \times germination$ percentage. Seed protein content percentage was estimated by the micro Kjeldahl method to determine total nitrogen as outlined in AOAC (2000). Seed protein content was calculated by multiplying total nitrogen by 5.9 and Protein yield/fad., was calculated by multiplying the crude protein percentage by seed yield/fad.

### **Statistical Analysis**

The data obtained from each trail was analyzed according to analysis of variance of split plot design by using computer program MSTAT-C (1989) as described by Snedecor and Cochran (1967). Then, the combined analysis was calculated for all studied traits in both seasons. The differences among were treatments compared using Duncan's multiple range test (Waller and Duncan, 1969), where means denoted with the different letters are statistically significant.

### **RESULTS AND DISCUSSION**

### Seed Yield and its Attributes

### Varietail variation

Significant differences were noticed among the three lentil varieties for most of the studied traits. It is obvious that Giza 9 was superior above Sinai1 and Giza 29 varieties in plant height, No. of branches and pods/plant in both seasons and combined analysis. While Sinai1 recorded the lowest value for each of plant height and No. of pods/plant. Giza 29 produced the fewest No. of branches/plant (Table 2). These results may be due to the genetic variability between the three tested varieties and the response of each to the environmental conditions during the growing seasons. These results are in harmony with those obtained by **Khattab** *et al.* (2016).

In Table 3, the highest 1000 seed weight was that of lentil variety Sinai1. Giza 9 and Giza 29 lentil varieties ranked second and third. The highest, the moderate the lowest yields/fad., were yielded by lentil varieties Giza9, Sinai1 and Giza29, orderly in both seasons and their pooled data. Superiority of Giza9 variety in seed yield/fad., was the resultant of its superior in No. of pods/ plant. These results matched well with those of **Koller** *et al.* (1976).

Results in Table 4 disclose distinct supereminence for lentil variety Giza9 in both biological yield and harvest index over both Sinial and Giza29 varieties in the combined analysis. Superiority of lentil variety Giza9 in both economic and biological yields was in response with its outbrave in each of plant height, No. of branches and pods/plant. Fageria (1992) resolved that biological yield, economic yield and harvest index were related to each other, so economic yield can be increased by increasing total dry matter production or by increasing harvest index. In this study, economic yield of Giza9 lentil variety increased due to increasing both biological vield and harvest index that could be ascribed to its superiority in dry matter production and accumulation, besides its efficiency in translocation of assimilates from source to sink. Protein (%) in lentil seeds exhibited that Giza 29 variety has the highest content and ranked first, followed by Sinail variety, then Giza 9 ranked third. The same trend was emerged from the

Main effect	Plant	height (	em)	No. of b	ranches /	/plant	No. o	f pods/pl	ant
	2017/18	2018/19	Comb.	2017/18	2018/19	comb	2017/18	2018/19	Comb.
			Lent	il varieti	es (V)				
Giza 9	40.54	41.40	40.97	2.82	3.6	3.21	35.62	39.56	37.59
Sinai 1	32.06	39.80	35.93	1.88	2.8	2.34	23.05	30.50	26.77
Giza29	38.83	38.65	38.74	2.39	2.7	2.55	34.33	27.34	30.88
F-test	*	*	*	*	NS	*	*	*	*
LSD at 5%	1.61	0.098	1.02	0.171		0.48	1.01	0.78	0.69
		Bioche	emical f	ertilizati	on regim	es (F)			
<b>F</b> <sub>1</sub>	39.91	45.71	42.81	2.60	4.35	3.47	31.97	41.27	36.62
$\mathbf{F}_2$	34.84	41.96	38.40	2.44	3.15	2.80	28.60	34.80	31.70
F <sub>3</sub>	38.06	37.71	37.88	2.09	2.35	2.22	30.87	28.82	29.84
F <sub>4</sub>	35.77	34.42	35.09	2.32	2.26	2.29	32.56	25.11	28.83
F-test	*	*	*	*	*	*	*	*	*
LSD at 5%	1.6	0.73	0.94	0.193	0.305	0.16	0.89	1.24	0.601
			Ι	nteractio	n				
V×F	*	*	*	*	*	*	*	*	*

Table 2. Plant height, No. of branches/plant and No. of pods/plant of three lentil varities
as influenced by biochemical phosphorus fertilization regimes during 2017/
2018 and 2018/2019 seasons and their combined

 $F_1$ ,  $F_2$ ,  $F_3$  and  $F_4$  are 100% chemical phosphorus (15.5 kg P<sub>2</sub>O5/fad.), 50% of  $F_1$  + phosphorein, 25% of  $F_1$  + phosphorein and sole phosphorein in respective order.

Table 3. Number of seeds/pod, 1000 seed weight and seed yield of three lentil varieties as
influenced by biochemical phosphorus fertilization regimes during 2017/2018
and 2018/2019 seasons and their combined.

Main effect	No.	of seeds/j	pod	<b>1000 s</b>	seed weig	ht (g)	Seed	yield (kg	/fad.)
	2017/18	2018/19	comb	2017/18	2018/19	Comb	2017/18	2018/19	Comb.
	-	-	L	entil var	ieties (V)		-		
Giza 9	1.45	1.9	1.67	24.37	25.15	24.76	744.24	783.03	763.64
Sinai 1	1.33	1.68	1.5	33.52	34.19	33.86	708.84	727.15	717.99
Giza 29	1.36	1.58	1.47	23.07	24.06	23.57	652.21	686.41	669.31
F-test	NS	NS	NS	*	*	*	*	*	*
LSD at 5%				0.95	0.625	0.384	5.11	16.55	7.86
		Bio	chemica	al fertiliz	ation reg	jimes: (H	<b>F</b> )		
<b>F</b> <sub>1</sub>	1.50	2.06	1.78	26.85	27.90	27.38	758.24	796.69	777.47
$\mathbf{F}_2$	1.32	1.68	1.51	27.03	28.64	27.83	773.32	817.69	795.51
F <sub>3</sub>	1.33	1.57	1.45	26.84	27.41	27.13	675.91	693.15	684.53
F <sub>4</sub>	1.36	1.55	1.46	27.25	27.24	27.24	599.59	621.24	610.42
F-test	NS	*	*	NS	*	*	*	*	*
LSD at 5%		0.21	0.16		0.864	0.459	38.53	22.91	28.57
				Intera	ction				
V×F	NS	*	NS	NS	*	*	*	NS	*

 $F_1$ ,  $F_2$ ,  $F_3$  and  $F_4$  are 100% chemical phosphorus (15.5 kg  $P_2O_5/fad.$ ), 50% of  $F_1$  + phosphorein, 25% of  $F_1$  + phosphorein and sole phosphorein in respective order.

Main effect	Biologica	al yield (t	on/fad.)	Ha	rvest in	dex	Protein yield (kg/fad.)			
	2017/18	2018/19	Comb.	2017/18	2018/19	Comb.	2017/18	2018/19	Comb.	
			Lenti	l varieti	es (V)					
Giza 9	2.13	2.23	2.18	34.87	35.10	34.98	188.88	193.07	190.97	
Sinai 1	2.04	2.15	2.10	34.76	33.64	34.20	191.48	191.16	191.32	
Giza 29	1.99	2.11	2.05	32.49	32.53	32.51	186.26	188.61	187.44	
F-test	*	*	*	*	*	*	NS	NS	NS	
LSD at 5%	0.061	0.074	0.016	1.07	1.59	0.5				
		Bioch	emical fo	ertilizati	on regin	nes(F)				
<b>F</b> <sub>1</sub>	2.21	2.32	2.27	34.45	34.19	34.32	201.93	205.40	203.67	
$\mathbf{F}_2$	2.16	2.29	2.23	35.89	35.65	35.77	208.65	214.37	211.51	
F <sub>3</sub>	1.96	2.05	2.00	34.68	33.85	34.27	183.17	181.19	182.18	
$F_4$	1.91	1.98	1.95	31.19	31.33	31.26	161.73	162.84	162.28	
F-test	*	*	*	*	*	*	*	*	*	
LSD at 5%	0.09	0.067	0.069	1.84	1.59	1.54	12.3	9.98	10.32	
			I	nteractio	on					
V×F	*	*	*	*	NS	NS	*	*	*	

Table 4. Biological yield/fad., Harvest index and protein yield/fad., of three lentil varieties
as influenced by biochemical phosphorus fertilization regimes during 2017/2018
and 2018/2019 seasons and their combined.

 $F_1$ ,  $F_2$ ,  $F_3$  and  $F_4$  are 100% chemical phosphorus (15.5kgP<sub>2</sub>O<sub>5</sub>/fad.), 50% of  $F_1$  + phosphorein, 25% of  $F_1$ + phosphorein and sole phosphorein in respective order.

differences between cultivars in several studies such as, Mekkei and El-Haggan (2013), Biçer *et al.* (2018) and Singh *et al.* (2018).

# Effect of biochemical phosphorus fertilization regimes

Results in Tables 2 and 3 points to the superiority of the chemical phosphorus fertilization regime ( $F_1$ ) with 15.5  $P_2O_5/fad$ . Wherein, this fertilization regime caused operative increment in each of plant height (42.81cm), No. of branches/plant (3.47), No. of pods/plant (36.62) and No. of seeds/ pod (1.78). On the contrary, sole biophosphorus fertilization regime with phosphore in  $(F_4)$  exiguously affected the four traits previously mentioned, the shortest plants (35.09cm), fewer branch number/ plant (2.29), fewer pod number/ plant and fewer seed number/pod (1.46) were the resultant of sole bio fertilization regime. Dualist application of chemical and bio fertilizer of phosphorus as in  $F_2$  and  $F_3$  fertilization regimes ranked second and third in plant height, branch number/plant and pod number/plant. Sole bio- fertilizer sole chemical  $(\mathbf{F}_4)$ viz. recommends fertilization rate (15.5kg P<sub>2</sub>O<sub>5</sub>/fad) caused dogmatic decrease in each of plant height (18.03%), branch number/plant (34.01%) and pod number/plant (21.27%) as calculated from the combined analysis. Where phosphorus is an essential element for photosynthesis, root development, directly affects the root growth (Purushottam et al., 1995), partly translocated to leaves and seed formation as well as nitrogen uptake Singh (1998) and Zeidan (2007). From the perusal of the results in Table 3, it is evident from the combined analysis that dual application of 50% of recommended chemical phosphorus rate and biofertilization with phosphorein (F<sub>2</sub>) produced the highest seed yield (795.51kg/fad.) which is significantly at par with the seed yield (777.47 kg/fad.) obtained from the sole chemical recommended phosphorus

application. Pointedly it could be ascribed to the 1000- seed weight which valued 27.83 g in  $F_2$  fertilization regime viz 27.38 g in  $F_1$  fertilization regime. Accordingly, both treatments ( $F_1$  and  $F_2$ ) were at par in the seed yield/fad with operative increase compared with  $F_3$  and  $F_4$  fertilization regimes. Fageria (1992) concluded that in legumes, yield is determined by number of pods per unit area, seeds per pod, and weight of seeds or seed index. Seed index of lentil tended to be essential vield component, so its relative excellency (27.83 g) under dual application of 50% of recommended chemical phosphorus level and bio- fertilization with phosphore  $(F_2)$ compared to seed index 27.38 g under application of sole chemical phosphorus (F<sub>1</sub>) caused the relative increase in seed yield (795.51kg/fad.) under F<sub>2</sub> fertilization regime.

Results of both seasons and their consolidated analysis, exhibited that lentil biological yield, harvest index and protein yield (Table 4) were significantly at par under fertilization regimes  $F_1$  and  $F_2$ . The better growth due to bio-fertilizer and phosphorus may be due to better availability of nutrients during the crop growth period. The mechanisms of growth promoting by bacteria might be due to synthesis of the plant hormones indole acetic acid (Barozanl and Jacob, 1999), cytokinin (Tummusk et al., 1999), and gibberellin (Karakoc and Aksoz, 2006); plant produced ethylene also but carboxylate deaminase by bacterial and increased mineral N and P availability of the soil. The phosphate solubilizing bacteria (phosphorein) help to release unavailable soil phosphorus and may increase the efficiency of applied phosphatic fertilizers. Similar results were also reported by Haque and Khan (2012). Also, Shahid and Janardan (2016) reported that this stimulating effect of PSB in yield attributes might be due to more availability of phosphorus to the plants and more synthesis of proteins, fats and carbohydrates.

### **Interaction Effect**

Results reported in Tables 2, 3 and 4 shows that plant height, number of branches / plant, number of pods/ plant, 1000 seed weight, seed yield/fad., biological yield/ fad., and protein yield/fad., were significantly affected by the interaction between varieties and phosphorus treatments. Results showed that the highest plant height, number of branches/plant, number of pods/plant and protein yield/ fad was obtained when lentil variety Giza 9 supplied with 100% chemical phosphorus (Figs. 1, 2, 3 and 7). The highest seed yield /fad and biological yield/fad., each was attained due to the interaction effect between Giza9 lentil variety and F<sub>2</sub> fertilization regime (50% F<sub>1</sub> recommended chemical phosphorus + phosphorein) (Figs. 5 and 6).

Allusion to the impact of the interaction effect on seed index and protein yield (kg/fad.) Figs. 4 and 7 assert the efficient impact of the interaction between Sinia1 lentil variety and the  $F_2$  fertilization regime (50% of recommended chemical P + phosphorein).

### Seed quality

### Varietal variation

Results in Tables 5 and 6 show highly significant differences among the three varieties in seed protein (%) and seedling length (cm) in both seasons and their combined. Giza29 lentil variety exhibited paramountcy values above Giza9 and Sinai1 for all seed quality except protein yield/fad., germination (%), seedling fresh weight, seedling dry weight and seedling vigor index which were not affected by varietal variation. The results of seed protein (%) is presented in Table 5 corroborated that Giza29 lentil variety surpassed the other two varieties, the increment amounted 5.15

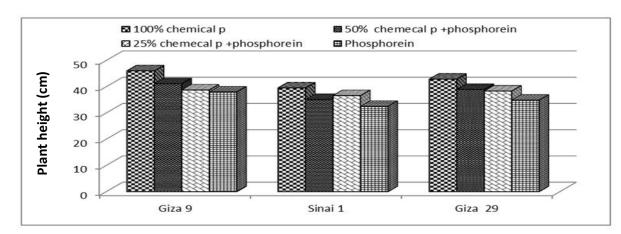


Fig. 1. Plant height (cm) as affected by the interaction between lentil varieties and phosphorus fertilization regimes

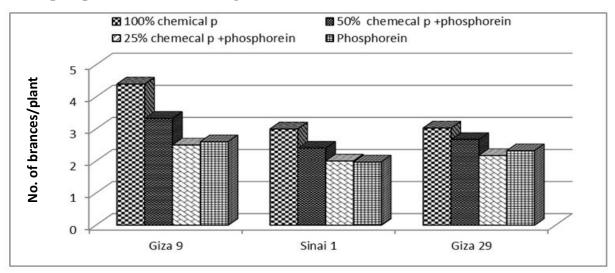


Fig. 2. No. of branches/plant as affected by the interaction between lentil varieties and phosphorus fertilization regimes

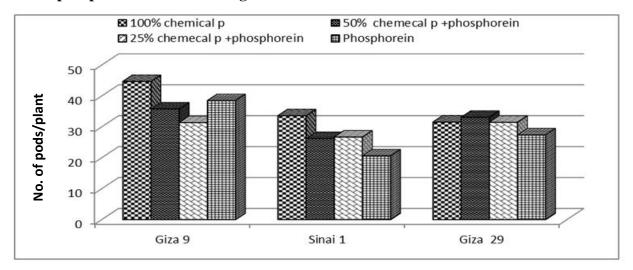


Fig. 3. No. of pods/plant as affected by the interaction between lentil varieties and phosphorus fertilization regimes

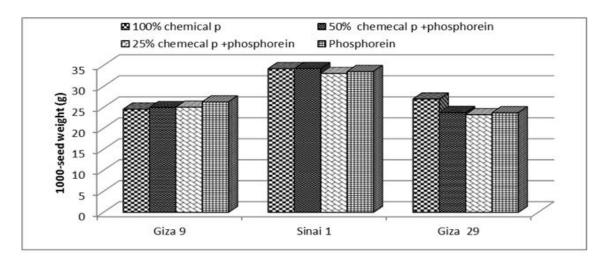


Fig. 4. 1000 weight seed (g) as affected by the interaction between lentil varieties and phosphorus fertilization regimes

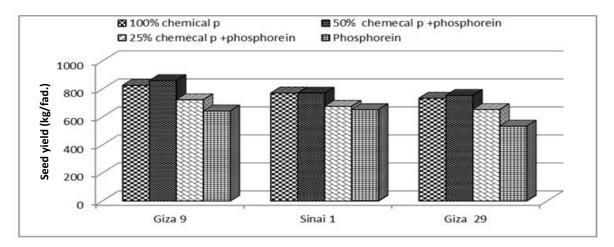


Fig. 5. Seed yield (kg/fad.) as affected by the interaction between lentil varieties and phosphorus fertilization regimes

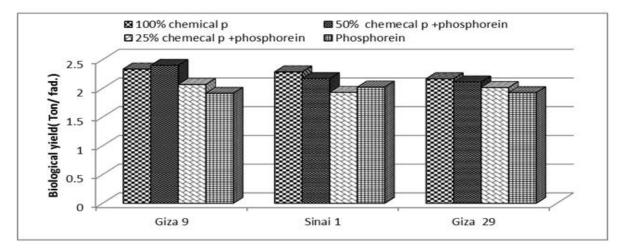


Fig. 6. Biological yield (ton/fad.) as affected by the interaction between lentil varieties and phosphorus fertilization regimes



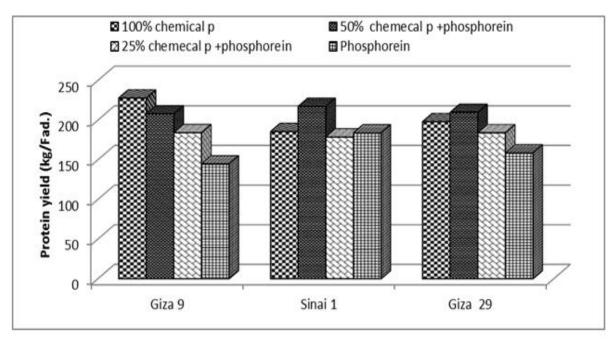


Fig. 7. Protein yield (kg/fad.) as affected by the interaction between lentil varieties and phosphorus fertilization regimes

Table 5. Protein (%), germination (%) and seedling fresh weight (g) of three lentil varieties as influenced by biochemical phosphorus fertilization regimes during 2017/2018 and 2018/2019 seasons and their combined

Main effect	P	rotein (%	<b>()</b>	Ger	mination	<b>1 (%)</b>	Seedlin	g fresh w	eight (g)
	2017/18	2018/19	Comb.	2017/18	2018/19	Comb.	2017/18	2018/19	Comb.
			L	entil va	rieties (V	)			
Giza 9	25.27	24.55	24.91	96.66	96.66	96.66	0.1792	0.2340	0.2069
Sinai 1	27.03	26.32	26.68	97.67	96.33	97.00	0.1819	0.2830	0.2327
Giza29	28.71	27.56	28.13	97.67	95.33	96.50	0.1677	0.2670	0.2174
F-test	*	*	*	NS	NS	NS	NS	NS	NS
LSD at 5%	0.53	1.24	0.86						
		Bio	ochemic	al fertili	zation re	gimes: (l	F)		
$F_1$	26.63	25.76	26.19	97.33	96.44	96.88	0.1768	0.2840	0.2304
$F_2$	27.08	26.32	26.70	98.22	95.11	96.66	0.1873	0.2950	0.2413
F <sub>3</sub>	27.14	26.14	26.64	96.44	97.33	96.88	0.1550	0.2530	0.2040
$F_4$	27.16	26.36	26.76	97.33	95.55	96.44	0.1860	0.2140	0.2003
F-test	NS	NS	NS	NS	NS	NS	NS	*	NS
LSD at 5%								0.03	
				Intera	action				
V×F	*	*	*	NS	NS	*	*	*	NS

 $F_1$ ,  $F_2$ ,  $F_3$  and  $F_4$  are 100% chemical phosphorus (15.5 kg P<sub>2</sub>O5/fad.), 50% of  $F_1$  + phosphorein, 25% of  $F_1$  + phosphorein and sole phosphorein in respective order.

Main effect	Seedli	Seedling dry weight			Root length			Shoot length			Seedling vigor index		
		(g)			( <b>cm</b> )			( <b>cm</b> )			(SVI)		
	2017/18	2018/19	Comb.	2017/18	2018/19	Comb.	2017/18	2018/19	Comb.	2017/18	2018/19	Comb.	
	-	-		Len	til varie	ties: (V	)	-	-	-			
Giza 9	0.040	0.056	0.048	3.07	3.56	3.31	9.41	11.51	10.46	12.07	14.61	13.34	
Sinai 1	0.048	0.062	0.055	3.53	3.73	3.63	9.13	10.15	9.64	12.39	13.39	12.89	
Giza 29	0.047	0.059	0.053	3.84	4.39	4.12	10.01	10.44	10.22	13.52	14.13	13.83	
F-test	*	NS	NS	NS	*	*	*	*	*	NS	*	NS	
LSD at 5%	0.0041				0.376	0.361	0.54	0.88	0.56		7.88		
			Bioc	hemical	fertiliza	tion re	gimes (1	F)					
F <sub>1</sub>	0.037	0.064	0.051	3.65	4.21	3.93	10.27	11.41	10.84	13.5	15.07	14.3	
$F_2$	0.048	0.062	0.055	3.68	3.95	3.82	9.65	11.81	10.73	13.12	14.99	14.0	
F <sub>3</sub>	0.037	0.059	0.048	2.97	3.63	3.30	8.84	9.95	9.40	11.41	13.28	12.3	
$F_4$	0.057	0.053	0.055	3.60	3.79	3.69	9.28	9.62	9.45	12.54	12.83	12.6	
F-test	**	NS	NS	*	*	*	NS	*	*	*	*	*	
LSD at 5%	0.0038			0.541	0.381	0.287		0.44	0.63	1.419	0.199	0.969	
					Interact	ions							
V×F	*	NS	*	*	*	*	*	*	*	*	NS	*	

Table 6. Seedling dry weight, root length, shoot length and seedling vigor index of three
lentil varieties as influenced by biochemical phosphorus fertilization regimes
during 2017/2018 and 2018/2019 seasons and their combined

 $F_1$ ,  $F_2$ ,  $F_3$  and  $F_4$  are 100% chemical phosphorus (15.5 kg P<sub>2</sub>O5/fad.), 50% of  $F_1$  + phosphorein, 25% of  $F_1$  + phosphorein and sole phosphorein in respective order.

and 11.45% over Sinail and Giza9, respectively (combined results). Contrary results were recorded by **Hamdi** *et al* (2017), Osama *et al.* (2018) and Ahmed *et al.* (2019). In addition, the variety Giza29 produced the longest radical and shoot compared to Sinail and Giza 9. The variation in seedling traits of lentil varieties had been shown to be affected by the genetic variability and the function of DNA, RNA and protein synthesis. Genetic variation in shoot and root of seedling lentil were observed by Sarker *et al.* (2005).

### **Effect of phosphorus treatments**

Results presented in Tables 4,5 and 6 illustrate the effect of phosphorus on seed protein (%), protein yield /fad., germination (%), seedling fresh weight, seedling length and seedling vigor index of three lentil varieties. The results appeared significant differences due to the fertilization regimes except for protein (%), germination (%) and seedling dry weight, while protein yield, root length, shoot length and seedling vigor index recorded increases with applying 100% phosphorus and 50% phosphorus + phosphorein. This superiority may be due to the great importance of phosphorus in stimulate the physiological processes, which probably resulted in increases cell division of seedling. Germinative metabolic activities influencing the development of seedling (McDonald, 2000). Similar results were obtained by Bijanzadeh *et al.* (2010).

### **Interaction Effect**

The interaction effect between the two studied factors on each of protein (%), germination (%), seedling dry weight (g), root and shoot length (cm) and seedling vigor index was significant. Giza29 lentil variety achieved the highest value for each of seed protein (%), germination (%), root and shoot length and seedling vigor index when the seed was treated by phosphorein applying 50% of phosphorus and recommended dose. While the lowest value for each of protein (%), germination (%), seedling dry weight and root length was obtained by Giza9 lentil variety with applying 100% chemical phosphorus. As shown in Figs. 8, 9, 11, 12 and 13.

Furthermore, Sinai1 gave the highest seedling dry weight when seeds were treated by phosphorein only (Fig. 10).

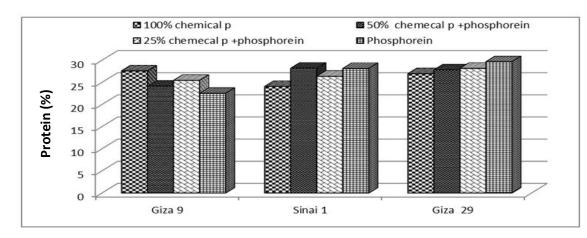


Fig. 8. Protein (%) as affected by the interaction between lentil varieties and phosphorus fertilization regimes

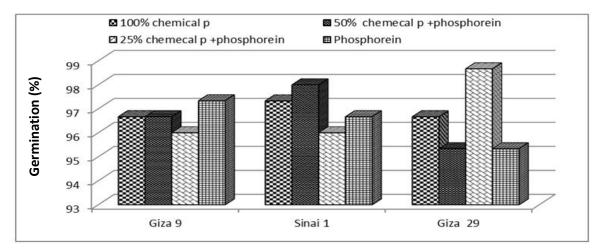


Fig. 9. Germination (%) as affected by the interaction between lentil varieties and phosphorus fertilization regimes

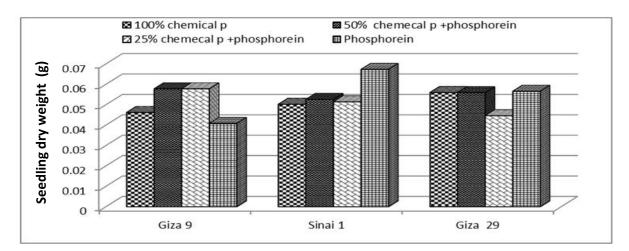


Fig. 10. Seedling dry weight (g) as affected by the interaction between lentil varieties and phosphorus fertilization regimes

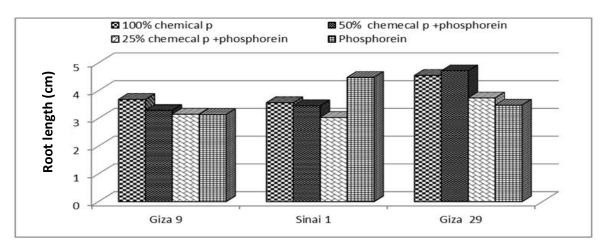


Fig. 11. Root length (cm) as affected by the interaction between lentil varieties and phosphorus fertilization regimes

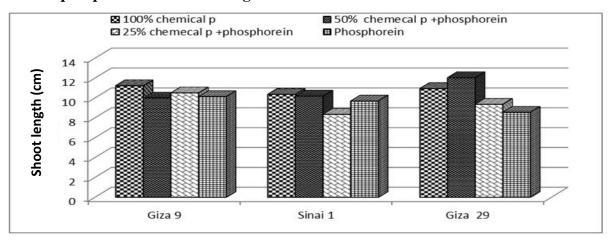


Fig. 12. Shoot length (cm) as affected by the interaction between lentil varieties and phosphorus fertilization regimes

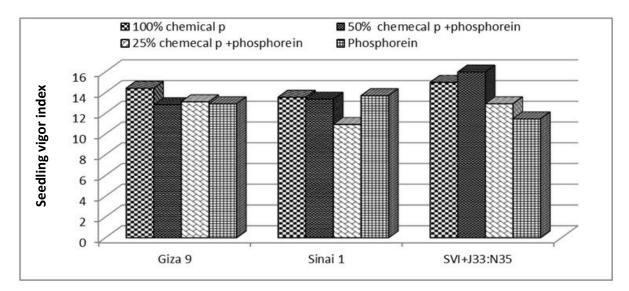


Fig. 13. Seedling vigor index as affected by the interaction between lentil varieties and phosphorus fertilization regimes

### REFERENCES

- Abbeddou, S.; Rihawi S.; Hess, H.D.;
  Iñiguez, L.; Mayer, A.C. and Kreuzer,
  M. (2011). Nutritional composition of lentil straw, vetch hay, olive leaves and saltbush leaves and their digestibility as measured in fat-tailed sheep. Small Ruminant Res., (96): 126-135.
- **Abdul-Baki, A.A. and Anderson, J.D.** (**1970**). Viability and leaching of sugars from germinating barley. Crop Sci., 10: 31-34.
- Ahmed, H.I.; Rasha Y.S. and Hania A.M. (2019). Effect of drought, salt and heat stresses on germination and seedling growth patterns of lentil. Zagazig J. Agric., 46 (3) 595-607.
- AOAC (2000). Association of Official Agricultural Chemists Official Methods of Analysis 8 Ed Washington, D.C.
- **Barozanl, O.Z. and Jacob, F. (1999).** The major root growth factor, secreted from plant gro 11<sup>th</sup> mediating bacteria. J. Chemical Ecol., 25: 2397-406.
- Baset, M.M.A. and Shamsuddin, Z.H. (2010). Rhizobium as a crop enhancer and biofertilizer for increased cereal production. Afr. Biotech., 9 (37): 6001-6009.
- Biçer, B.T.; Kizilgeci, F.; Albayrak, O.; Akinci, C. and Yildirim, M. (2018). Stability parameters in lentil genotypes. El-Cezerî Sci. and Engin., 5(2): 287-291.
- Bijanzadeh, E.; Nosrati, K. and Egan, T. (2010). Influence of seed priming techniques on germination and emergence of rapeseed (*Brassica napus* L.). Seed Sci. and Technol., 38(1): 242-247.
- **Cokkizgin, A. and Shtaya, M.J.Y. (2013).** Lentil: Origin, cultivation techniques, utilization and advances in transformation. Agric. Sci., 1: 55-62.

- Donahue, R.L.; Miller, R.W. and Shickluna, J.C. (1990). An Introduction to Soils and Plant Growth. Prentice Hall of India Private Ltd., New Delhi, 222.
- **Fageria, N.K. (1992).** Maximizing Crop Yields, 1<sup>st</sup> Ed. Mareel Dekker, INC.
- Fankem, H.; Nwaga, D.; Deubel, A.; Dieng, L.; Merbach, W. and Etoa, F.X. (2006). Occurrence and functioning of phosphate solubilizing microorganisms from oil palm tree (*Elaeis guineensis*) rhizosphere in Cameroon. Afr. J. Biotech., 5: 2450- 2460.
- **FAOSTAT** (2020). The Food and Agriculture Organization (FAO).
- Fathy, M.F.A. (2014). Response of lentil to foliar application of Potassium Phosphate under Different Irrigation, Assiut J. Agric. Sci., (45) No. (5) 2014 (28-38)
- Gyaneshwar, P.; Kumar, G.N.; Paresh, L.T. and Pole, P.S. (2002). Role of soil microorganisms in improving 'P' nutrients of plants. Plant and Soil, 245: 83-93.
- Hamdi, A.; Ahmed, A.A. and Silim, T.A. (2017). Variation in seed size between and within lentil cultivars and its effect on seedling growth, Egypt. J. Plant Breed., 21(6): 1013-1022.
- Haque, M.A. and Khan, M.K. (2012).
  Effects of phosphatic biofertilizer with inorganic and organic sources of phosphorus on growth and yield of lentil.
  J. Environ. Sci. and Nat. Res., 5 (2): 225 230.
- Jackson, M.L. (1973). Soil Chemical Analysis, Prentic Hall of India private Limited, New. Delhi.
- Karadavut, U. and Palta, C. (2010). Chemical performance of multienvironment trials in lens (*Lens culinaris* M.). J. Sci. Food and Agric., 90: 117-120.

- Karakoc, F. and Aksoz, N. (2006). Some optimal cultural parameters for gibberellic acid biosynthesis by Pse11domonas sp. Turki J. Biol., 30: 81-85.
- Khattab, E.A.; Afifi, M.H.; Badr, E.A. and Amin, G.A. (2016). The productivity of some varieties of lentil under irrigation intervals in conditions of Sinai. Int. J. Chem. Tech. Res., 9 (08): 77-81.
- Khiari, L. and Parent, L.E. (2005). Phosphorus transformations in acid soil light-textured soils treated with dry swine manure. Can. J. Soil Sci. Soc., 85: 75-87.
- Koller, H.R.; Nyguist, W.E. and Chrouch, I.S. (1976). Growth analysis of the soybean community. Crop Sci., 20: 407-413.
- McDonald, M.B. (2000). Seed priming. In: Seed Technology and Its Biological Basis, pp. 287–325, M. Black and J.D. Bewley (Ed.). Sheffield, UK: Sheffield Academic Press.
- Mekkei, M.E.R. and El-Haggan, E.A.M. (2013). Response of some lentil genotypes to nitrogen fertilization and rhizobium inoculation. Egypt. J. Plant Breed, 17(4): 1-11.
- Mitiku, G. (2016). Review on agronomic practices for improving production and productivity of lentil in Ethiopia. J. Biol., Agric. and Healthcare, 6: 102-106.
- MSTAT, C. (1989). Statistical Program Version 2.10. Crop and Soil Sci. Dept., Michigan State Univ., USA.
- **Osama, A.M.; Ali, Y.A.E. and Shebl, A.A. (2018).** Impact of Compost Tea Types Application on Germination, Nodulation, Morphological Characters and Yield of Two Lentil Cultivars, Egypt. J. Agron. The 15<sup>th</sup> Int. Conf. Crop Sci., 1-19.
- Purushottam, K.; Agarwal, J.P. and Sood, B.R. (1995). Effect of inoculation,

nitrogen and phosphorus on lentil (*Lens culinaris*). Indian J. Agron., 40: 520-522.

- Roy, F.; Boye, J.I. and Simpson, B.K. (2010). Bioactive proteins and peptides in pulse crops: Pea, chickpea and lentil. Food Res. Int., 43: 432-442
- Sarker, A.; Erskine, W. and Singh, M. (2005). Variation in shoot and root characteristics and their association with drought tolerance in lentil landraces. Genet. Res. Crop Evol., 52: 89-97.
- Shahid, R. and Janardan, S. (2016). Effect of Biofertilizers and Phosphorus on growth and Yield of Lentil (*Lens culinaris* L.). Int. J. Advances in Agric. Sci. and Technol., Dec., 3(7): 35-42.
- Sharma, K.; Dak, G.; Agarwal, A.; Bhatnagar, M. and Sharma, R. (2007). Effects of phosphate solubilizing bacteria on the germination of *Cicer arietinum* seeds and seedling growth. J. Herbal Med. and Toxicol., 1 (1): 61-63.
- Singh, J. (1998). Effect levels of potassium and sulpher on growth, yield contributory characters and yields of lentil, Lens Newsleter, 25 (1-2): 32-35.
- Singh, S.D.D.K.; Kundu, P.; Dey, P.S. and Mahapatra, B.S. (2018). Effect of balanced fertilizers on soil quality and lentil yield in Gangetic alluvial soils of India. J. Agric. Sci.
- **Snedecor, G.W. and Cochran, G.W.** (1967). Statistical Methods 6<sup>th</sup> Ed., Iowa State Univ., press. Ame. Iowa. USA.
- Tummusk, S.; Nicander, B.; Granhall, U. and Tillberg, E. (1999). Cytokinin production by Paenibaci//us polymyxa, Soil Biol. Biochem., 31: 1847-52.
- Vassileva, M.; Vassileva, N.; Fenice, M. and Federici, F. (2001). Immobilized cell technology applied in solubilization of insoluble inorganic (rock) phosphate and P plant acquisition. Biores. Technol., 79: 263-271.

- Vikram, A. (2007). Efficacy of phosphate solubilizing bacteria isolated from vertisols on growth and yield parameters of sorghum. Res. J. Microbiol., 2: 550-559
- Waller, R.A. and Duncan D.B. (1969). A bayes rule for the symmetric multiple

comparisons problems. J. Ame. Stat. Assoc., 64 (328): 1484 - 1503.

Zeidan, M.S. (2007). Effect of organic manure and Phosphorus Fertilizers on growth, yield and quality of Lentil Plants in sandy soil: Res. J. Agri. and Biological Sci., 3(6): 748-752.

## الملخص العربي تأثير بعض نظم التسميد الفوسفاتي الحيوي والكيماوي على محصول وصفات جودة بذور بعض أصناف العدس أسماء عبدالسلام، عبدالله محمد السنطاوي قسم المحاصيل، كلية الزراعة، جامعة الزقازيق، مصر.

أجريت تجربتان حقليتان بالمزرعة التجريبية لكلية الزراعة – قرية غزالة جامعة الزقازيق – محافظة الشرقية ، مصر خلال موسمي الزراعة 2018/2017 و 2019/2018 لدراسة تأثير أربع أنظمة من التسميد الفوسفاتي هي (100% فوسفور كيميائي بالجرعة الموصي بها (15 كجم فو 2أى)، 50% من كمية السماد الفوسفاتي الكيماوي الموصى بها + المخصب الحيوى فوسفورين، 25% من كمية السماد الفوسفاتي الكيماوي الموصى بها، فوسفورين وفوسفورين منفرد) على ثلاثة أصناف من العدس (جيزة 9، سينا 1 وجيزة 29). ولقد أظهرت النتائج تفوق الصنف جيزة 9 في صفات ارتفاع النبات، عدد الأفر ع/نبات، عدد القرون/نبات، محصول البذور/فدان، المحصول البيولوجي/فدان وكذلك دليل الحصاد، بينما تقوق الصنف سينا 1 في وزن 1000 بذرة، في حين تفوق الصنف جيزة 29 في محقوى البذور من البروتين وطول جذير وريشة البادرات، ولقد أظهرت النتائج أن أفضل وأكبر القيم لصفات دليل البذور، محصول البذور/فدان، المحصول البيولوجي/فدان، دليل الحصاد، محتوى البذور من البروتين/طول جذير وريشة البادرات، ودليل قوة المحسول عليها من كل من المعاملة السمادية 100 بذرة، في حين تفوق الصنف جيزة 29 في محقوى البذور من البذور/فدان، المحصول وريشة البادرات، ولقد أظهرت النتائج أن أفضل وأكبر القيم لصفات دليل البذور، محصول البذور تم الحصول وريشة البادرات، ولقد أظهرت النتائج أن أفضل وأكبر القيم لصفات دليل البذور، محصول البذور تم الحصول وريشة البادرات، ولقد أظهرت النتائج أن أفضل وأكبر القيم لصفات دليل البذور، محصول البذور من المحصول وريشة البادرات، ولقد أظهرت النتائج أن أفضل وأكبر القيم لصفات دليل البذور، محصول البذور تم الحصول وريشة البادرات، وليل الحصاد، محتوى البذور من البروتين/طول جذير وريشة البادرات، ودليل قوة البذور تم الحصول عليها من كل من المعاملة السمادية 100% من السماد الفوسفاتي الكيماوي بالمعدل الموصى به والمعادية المادية 50% من السماد الفوسفاتي الكيماوي بالمعدل الموصى به + السماد الحيوي فوسفورين، والمعاملة بالسماد الحيوي فوسفورين مع مدم وجود فروق معنوية بينهما بينما حلت المعاملة بـ 25% من السماد الفوسفاتي الكيماوي الموصى به + الفوسفورين، والمعاملة بالسماد الحيوي فوسفورين في

الكلمات الاسترشادية: العدس، التسميد الفوسفاتي، الأحياء، الإخصاب، الأصناف، الجودة.

**REVIEWERS:** 

|agric1973@gmail.com

**Dr. ElMetwally Abdalla ElMetwally** Dept. Agron., Fac. Agric., Cairo Univ., Egypt. **Dr. Munir Abdalla Abdelaziz** Dept. Agron., Fac. Agric., Al-Azhar Univ., Egypt.

|munirabdalah0@gmail.com